sonaris

PERFORATED ACOUSTIC LAMINATED FINISHES



TECHNICAL DATA SHEET



sonaris

Perforated acoustic laminated finishes

Technical Data Sheet

Sonaris[™] a revolutionary perforated glass mat laminate finish for ceilings. Sonaris™ is designed to provide a decorative acoustically transparent laminate finish to a broad range of ceiling materials such as polyester, mineral fibre, glass fibre board, rockwool, and plasterboard. Panels can be provided at NRC 0.1 to 1.00 and CAC from 15 to 45dB. With a dual layer structure, colours can be added for effect but white on white remains the most popular option as it gives a subtle textural finish to white ceilings. Sonaris™ is manufactured in NZ, is light weight, non combustible, low in embodied energy, low VOC, easily customized, economical and made in a range of perforation patterns. Custom perforation patterns are available to order.

Application


Sonaris™ is ideal for use as a decorative finish to acoustic ceiling panels in corporate offices, boardrooms, lobbies, retail and hospitality areas, education facilities and governmental buildings.

Composition


Made in NZ from a proprietary Sonatex[™] glass mat composite board perforated in a range of designs and laminated onto a variety of acoustic base material.

Features & Benefits

- Provides an attractive perforated aesthetic to various acoustical base board ceiling panels.
- · Acoustically transparent, can be tuned to provide high sound absorption up to NRC 1.00 and STC to 29dB.
- · Available in a range of perforated designs.
- Custom sizes and special perforation designs available to order.
- Standard white on white finish plays on the subtle shifts in light and shadow to provide a unique aesthetic.
- Contrasting grey and black background enhances the perforated look.
- · Custom RAL colours available to order.
- Standard 600 x 600 or 1200 x 600 mm lay in ceiling panel format suits most projects and is fast to install.
- Each panel has 8 x proprietary panel location tabs to align the perforations for a consistent aesthetic.
- · Prefinished, light weight, dimensionally stable.
- Cut outs for M/E services available to order.
- · Non combustible glass fibre composition.
- Lower installation costs compared to perforated MDF and Ply panels.










Sonaris™

Perforated Acoustic Laminated Ceiling Tile





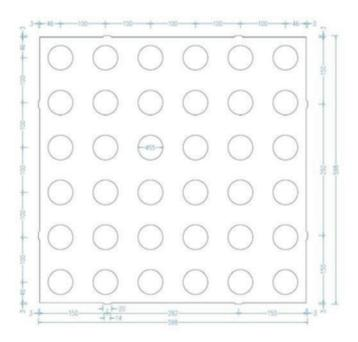



Ref. Sonaris -1711 Patent No.NZ2009208100




Sonaris™ #P55-100

Perforated acoustic ceiling panel laminate finish







Sizes: # P55-100

600 x 600 mm or 600 x 1200 mm 55mm Ø perf @ 100mm centres.

How to select your Sonaris™ laminate ceiling:

- 1. Select perforation panel size.
- 2. Select your surface colour/print (see Sonatex colour range datasheet).
- 3. Choose your base colour. (see Sonatex colour range datasheet).
- 4. Select your base panel type: Triton Range (Glass Fibre), Polyfon Range (Polyester).
- 5. Optional: Noise attenuation backer.

Specification:

Acoustic ceiling panel shall be Asona (Triton) (Polyfon) size: (600 x 600mm), (600 x 1200mm), with Sonaris™ perforation pattern #P55-100, surface colour: (white) (other), Base colour: (white) (other), with (optional) attenuation backer, as manufactured by Asona Ltd, +64 (9) 525 6575, info@asona.co.nz.

Ref. Sonaris #P55-100-1710


New Zealand


Patent No.NZ2009208100


Patent No. AU570507

Sonaris™ #P15-60

Perforated acoustic ceiling panel laminate finish







Sizes: # P15-60

600 x 600 mm or 600 x 1200 mm 15mm Ø perf @ 60mm centres.

How to select your Sonaris™ laminate ceiling:

- 1. Select perforation panel size.
- 2. Select your surface colour/print (see Sonatex colour range datasheet).
- 3. Choose your base colour. (see Sonatex colour range datasheet).
- 4. Select your base panel type: Triton Range (Glass Fibre), Polyfon Range (Polyester).
- 5. Optional: Noise attenuation backer.

Specification:

Acoustic ceiling panel shall be Asona (Triton) (Polyfon) size: (600 x 600mm), (600 x 1200mm), with Sonaris™ perforation pattern #P15- 60, surface colour: (white) (other), Base colour: (white) (other), with (optional) attenuation backer, as manufactured by Asona Ltd, +64 (9) 525 6575, info@asona.co.nz.

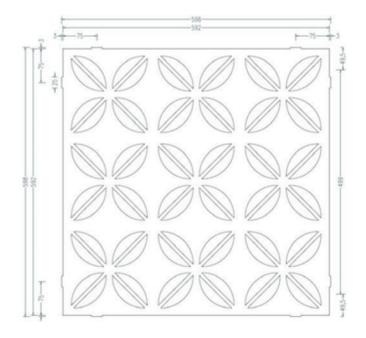
Ref. Sonaris #P15-60-1801


Patent No.NZ2009208100




Sonaris™ #FP100 Frangipani

Perforated acoustic ceiling panel laminate finish







Sizes: # FP100

600 x 600 mm or 600 x 1200 mm - frangipani perforation

How to select your Sonaris™ laminate ceiling:

- 1. Select perforation panel size.
- 2. Select your surface colour/print (see Sonatex colour range datasheet).
- 3. Choose your base colour. (see Sonatex colour range datasheet).
- 4. Select your base panel type: Triton Range (Glass Fibre), Polyfon Range (Polyester).
- 5. Optional: Noise attenuation backer.

Specification:

Acoustic ceiling panel shall be Asona (Triton) (Polyfon) size: (600 x 600mm), (600 x 1200mm), with Sonaris[™] perforation pattern #FP100, surface colour: (white) (other), Base colour: (white) (other) with (optional) attenuation backer, as manufactured by Asona Ltd, +64 (9) 525 6575, info@asona.co.nz.


Ref. Sonaris #FP100-1710


Patent No.NZ2009208100

Patent No. AU570507

Sonaris™ #S4-25

Perforated acoustic ceiling panel laminate finish






Sizes: #S4-25

- 4 x 500mm slot @ 25mm centres 600 x 600mm
- 4 x 1100mm slot @ 25mm centres 600 x 1200mm

How to select your Sonaris™ laminate ceiling:

- 1. Select perforation panel size.
- 2. Select your surface colour/print (see Sonatex colour range datasheet).
- 3. Choose your base colour. (see Sonatex colour range datasheet).
- 4. Select your base panel type: Triton Range (Glass Fibre), Polyfon Range (Polyester).
- 5. Optional: Noise attenuation backer.



Specification:

Acoustic ceiling panel shall be Asona (Triton) (Polyfon) size: (600 x 600mm), (600 x 1200mm), with Sonaris[™] perforation pattern #S4-25, surface colour: (white) (other), Base colour: (white) (other) with (optional) attenuation backer, as manufactured by Asona Ltd, +64 (9) 525 6575, info@asona.co.nz.

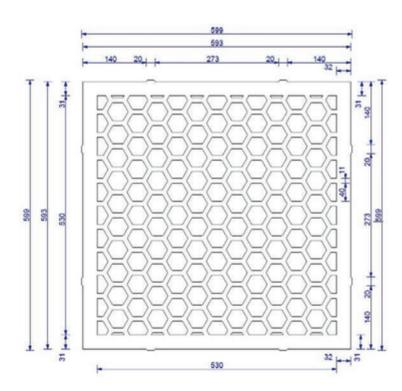
Ref. Sonaris #S4-25-1710


Patent No.NZ2009208100



Sonaris™ #4040H Hexagonal

Perforated acoustic ceiling panel laminate finish





Sizes: #4040H

600 x 600 mm, 40 x 40 mm Hexagon Perforation

How to select your Sonaris™ laminate ceiling:

- 1. Select perforation panel size.
- 2. Select your surface colour/print (see Sonatex colour range datasheet).
- 3. Choose your base colour. (see Sonatex colour range datasheet).
- 4. Select your base panel type: Triton Range (Glass Fibre), Polyfon Range (Polyester).
- 5. Optional: Noise attenuation backer.

Specification:

Acoustic ceiling panel shall be Asona (Triton) (Polyfon) size: (600 x 600mm), with Sonaris[™] perforation pattern #4040H, surface colour: (white) (other), Base colour: (white) (other) with (optional) attenuation backer, as manufactured by Asona Ltd, +64 (9) 525 6575, info@asona.co.nz.

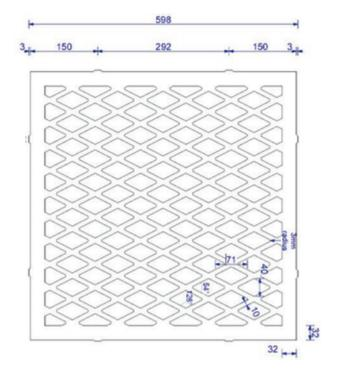
Ref. Sonaris #4040H-1710


Patent No.NZ2009208100



Sonaris™ #4071D Diamond

Perforated acoustic ceiling panel laminate finish






Sizes: #4071D

600 x 600 mm or 600 x 1200 mm - Diamond Perforation

How to select your Sonaris™ laminate ceiling:

- 1. Select perforation panel size.
- 2. Select your surface colour/print (see Sonatex colour range datasheet).
- 3. Choose your base colour. (see Sonatex colour range datasheet).
- 4. Select your base panel type: Triton Range (Glass Fibre), Polyfon Range (Polyester).
- 5. Optional: Noise attenuation backer.



Specification:

Acoustic ceiling panel shall be Asona (Triton) (Polyfon) size: (600 x 600mm), (600 x 1200mm), with Sonaris[™] perforation pattern #4071D, surface colour: (white) (other), Base colour: (white) (other) with (optional) attenuation backer, as manufactured by Asona Ltd, +64 (9) 525 6575, info@asona.co.nz.

Ref. Sonaris #4071D-1710

New Zealand

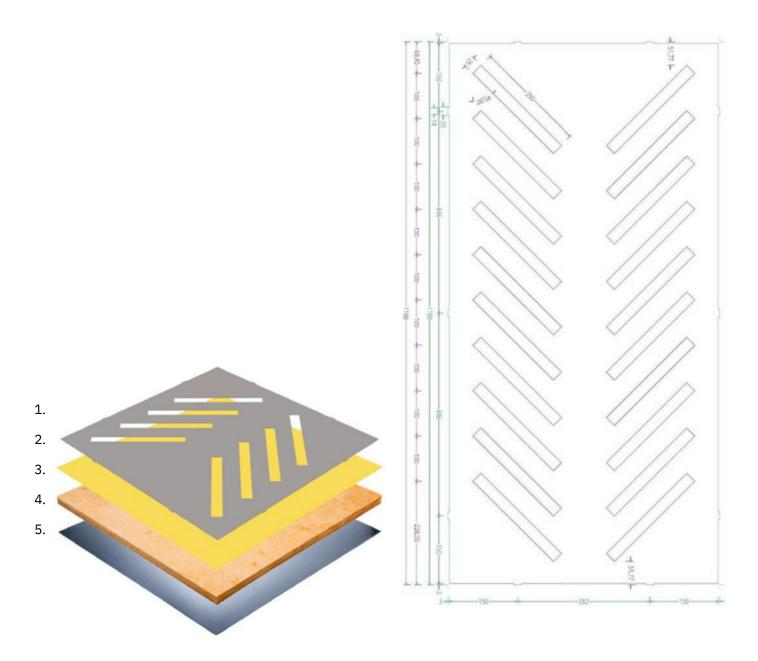
Patent No.N72009208100

Patent No. AU570507



Sonaris™ #250/25HB

Perforated acoustic ceiling panel laminate finish



Sizes: #250/25HB

 $600 \times 1200 \text{ mm}$, $250 \times 25 \text{mm}$ Herringbone slot perforation

How to select your Sonaris™ laminate ceiling:

- 1. Select perforation panel size.
- 2. Select your surface colour/print (see Sonatex colour range datasheet).
- 3. Choose your base colour. (see Sonatex colour range datasheet).
- 4. Select your base panel type: Triton Range (Glass Fibre), Polyfon Range (Polyester).
- 5. Optional: Noise attenuation backer.

Specification:

Acoustic ceiling panel shall be Asona (Triton) (Polyfon) size: (600 x 1200mm), with Sonaris™ perforation pattern #250/25HB, surface colour: (white) (other), Base colour: (white) (other) with (optional) attenuation backer, as manufactured by Asona Ltd, +64 (9) 525 6575, info@asona.co.nz.

Ref. Sonaris #250/25HB-1710

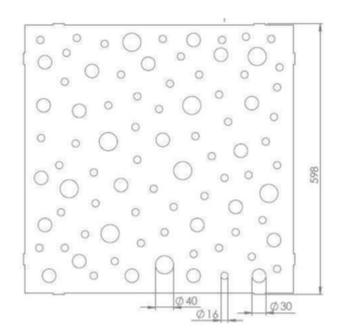
Patent No.NZ2009208100


Patent No. AU570507



Sonaris™ #163040R

Perforated acoustic ceiling panel laminate finish





Sizes: #163040R

 600×600 mm, 16/30/40mm random hole perforation

How to select your Sonaris™ laminate ceiling:

- 1. Select perforation panel size.
- 2. Select your surface colour/print (see Sonatex colour range datasheet).
- 3. Choose your base colour. (see Sonatex colour range datasheet).
- 4. Select your base panel type: Triton Range (Glass Fibre), Polyfon Range (Polyester).
- 5. Optional: Noise attenuation backer.

Specification:

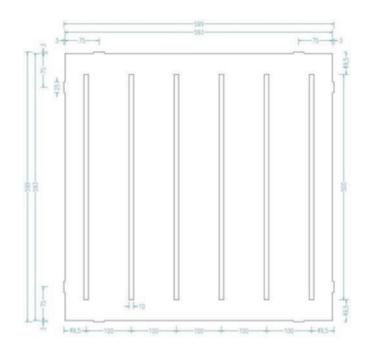
Acoustic ceiling panel shall be Asona (Triton) (Polyfon) size: (600 x 600mm), with Sonaris™ perforation pattern #163040R, surface colour: (white) (other), Base colour: (white) (other) with (optional) attenuation backer, as manufactured by Asona Ltd, +64 (9) 525 6575, info@asona.co.nz.


Ref. Sonaris #163040R-1710

Patent No.NZ2009208100

Sonaris™ #S10-100

Perforated acoustic ceiling panel laminate finish





Sizes: #S10-100

 600×600 mm, 10×100 mm Slot perforation

How to select your Sonaris™ laminate ceiling:

- 1. Select perforation panel size.
- 2. Select your surface colour/print (see Sonatex colour range datasheet).
- 3. Choose your base colour. (see Sonatex colour range datasheet).
- 4. Select your base panel type: Triton Range (Glass Fibre), Polyfon Range (Polyester).
- 5. Optional: Noise attenuation backer.

Specification:

Acoustic ceiling panel shall be Asona (Triton) (Polyfon) size: (600 x 600mm), with Sonaris™ perforation pattern #S10-100, surface colour: (white) (other), Base colour: (white) (other) with (optional) attenuation backer, as manufactured by Asona Ltd, +64 (9) 525 6575, info@asona.co.nz.


Ref. Sonaris #S10-100-1710


Patent No.NZ2009208100




Sonaris™ #S7-75

Perforated acoustic ceiling panel laminate finish








Sizes: #S7-75

 600×600 mm, 600×1200 mm, 7×75 mm slot perforation.

How to select your Sonaris™ laminate ceiling:

- 1. Select perforation panel size.
- 2. Select your surface colour/print (see Sonatex colour range datasheet).
- 3. Choose your base colour. (see Sonatex colour range datasheet).
- 4. Select your base panel type: Triton Range (Glass Fibre), Polyfon Range (Polyester).
- 5. Optional: Noise attenuation backer.



Specification:

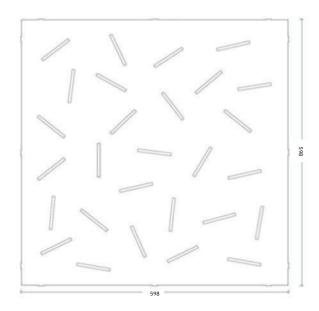
Acoustic ceiling panel shall be Asona (Triton) (Polyfon) size: (600 x 600mm), (600 x 1200mm), with Sonaris™ perforation pattern #S7-75, surface colour: (white) (other), Base colour: (white) (other) with (optional) attenuation backer, as manufactured by Asona Ltd, +64 (9) 525 6575, info@asona.co.nz.


Ref. Sonaris #S7-75-1710

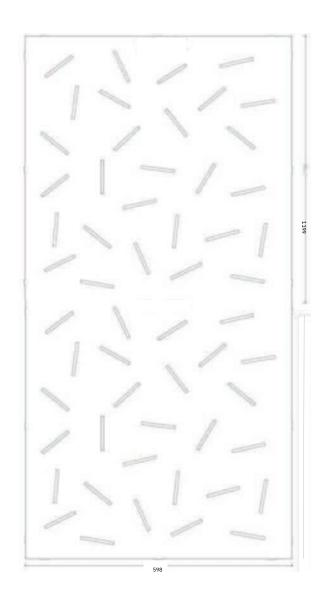
Patent No.NZ2009208100

Patent No. AU570507

Sonaris™ #RSlot Perforated Facing Perforated acoustic ceiling panel laminate finish







Sizes: # RSlot

600 x 600mm, 600 x 1200mm, 1200 x 1200mm 10 x 150mm random slot perforation.

How to select your Sonaris™ laminate ceiling:

- 1. Select perforation panel size.
- 2. Select your surface colour/print (see Sonatex colour range datasheet).
- 3. Choose your base colour. (see Sonatex colour range datasheet).
- 4. Select your base panel type: Triton Range (Glass Fibre), Polyfon Range (Polyester).
- 5. Optional: Noise attenuation backer.

Specification:

Acoustic ceiling panel shall be Asona (Triton) (Polyfon) size: (600 x 600mm), (600 x 1200mm), (1200 x 1200mm) with Sonaris[™] perforation pattern #RSlot, surface colour: (white) (other), Base colour: (white) (other) with (optional) attenuation backer, as manufactured by Asona Ltd, +64 (9) 525 6575, info@asona.co.nz.

Ref. Sonaris #RSlot-1710

Asona Ltd. Office & Factory

Patent No.NZ2009208100

Sonatex[™] - Acoustic Laminate Shades, Colours and Prints

White to Black



A180 White



RAL 7040 Light Cool Grey



RAL 7030 Mid Warm Grey



RAL 9002 Off White Grey



RAL 7045 Mid Cool Grey



RAL 9011 Black

Prints (not to scale)



Wood print RAL 1013



Wood print RAL 1001 (TON



Wood print RAL 8019

Asona Sonatex is colour matched to the RAL Classic K7 range colours standard. The colour accuracy of this swatch card is dependent on your viewing screen and/or printer used.

Custom colours are available to order, minimum quantity applies. Contact Asona for Sonatex samples:

Email: info@asona.co.nz Phone: +64 (0) 9 525 6575

Minimum order quantity applies



600 Stipple Print



Woodwool print RAL 7040




Sonatex[™] - Acoustic Laminate Shades, Colours and Prints

Soft Colours

Minimum order quantity may apply, speak to your Asona Consultant.



RAL 1000 Puka Green



RAL 4009 Egmont Grey



RAL 1001 Taupo Clay



RAL 1015 Oyster Bay



RAL 9018 Porirua Mist



RAL 3012 Flax Seed

Bright Colours

Minimum order quantity may apply, speak to your Asona Consultant.



RAL 1018 Zinc Yellow



RAL 2009 Traffic Orange



RAL 3020 Traffic Red




RAL 6032 Traffic Green




RAL 6027 Aqua



Cobalt Blue



RAL 1004 Gold



RAL 1014 Ivory

